#### **U7 Basics:**

#### **Practices:**

- Twice a week
- 45 60 minutes

#### Games:

- 2 20 minute halves
  with a 3 minute break in the middle
  of each half to rotate positions
- 5 minute halftimes

## **Coaching Staff:**

- Ideally: 3 Parents
  - 1. Offense talks to forwards, not to the defense
  - 2. Defense talks to defenders, not to the forwards
  - 3. Bench keeps the resting players' heads in the game talking strategy
- Team Parent
  - Communications

## **Teaching Goals:**

- Play in your area, not the entire field
- Throw-ins reminding them to keep two feet on the ground
- Have lots of fun

# Parents' game responsibilities:

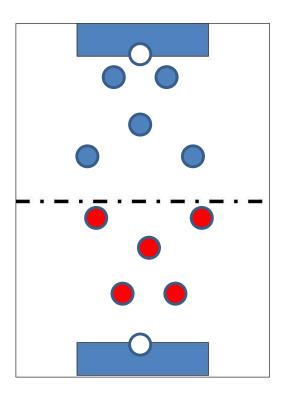
- Encourage our players
- Give consistent directions
- Make a 'tunnel' at the end of each game

# **Practice Agenda:**

- Stretching 5-10 minutes
  - Allows time for everyone to arrive
  - Ask "ice-breaking questions" –(get to know them)
    - What school do you go to?
    - What's your favorite subject?
    - What's your favorite color?
- Run a lap ("to the fence", "around a tree", etc.)
  - Early in the season without a ball
  - Later in the season while dribbling their ball
- Skill training 10 minutes
  - Demonstrate
  - Watch
  - Practice
- Game that reinforces one of the skills 10 minutes
- Skill training 10 minutes
  - Demonstrate
  - Watch
  - Practice
- Game that reinforces one of the skills 10 minutes
- Scrimmage
  - The game is the BEST teacher!

#### **Formation:**

- 1 Keeper
- 2 Defense
- 1 Mid-field
- 6 v. 6
- 2 Offense



# Teaching the basics at the U7 Level

- starting with what they understand

The concept of "offense" and "defense " are somewhat foreign to 6 and 7 yr. olds. An alternative way to teach the concept is to incorporate the use of something more familiar to children. In this example, animals are being used.

The 'Octopus' (Keeper) is new at U7

- No use of hands
- No goal kicks throw-ins from 10' up from the baseline





**Puppy Dogs** stay on the land (Offense)



Land and Sea (Mid-Fielders)



Stay in the sea (Defense)

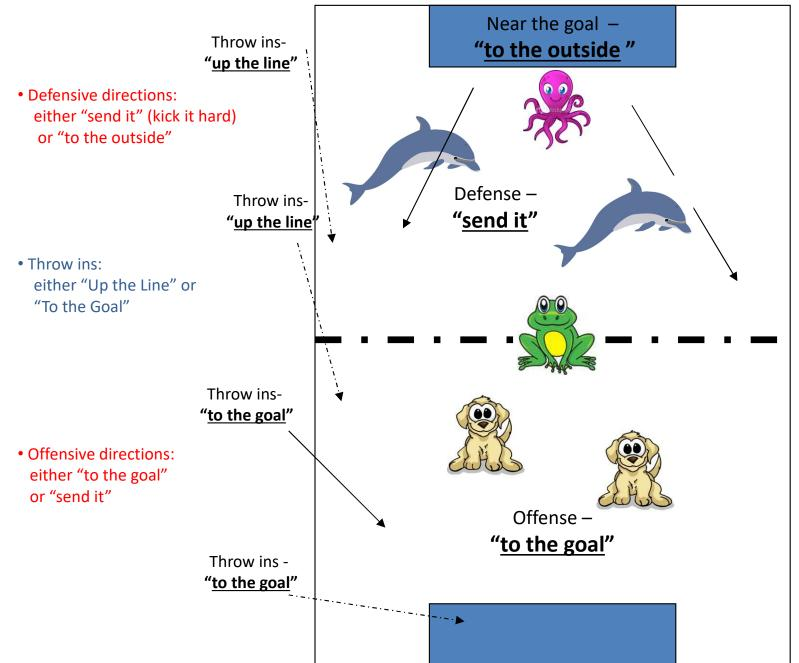
Octopus

Stay in the cave (Keeper)



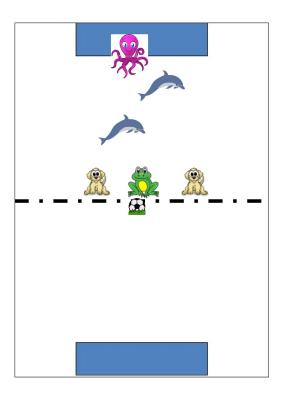


### Keeping the directions simple:



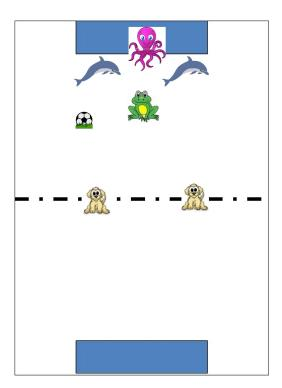
# Your team is kicking-off:

- Frog/Puppy Dog is kicking the ball (must be kick forward)
- One Dolphin front, one Dolphin back



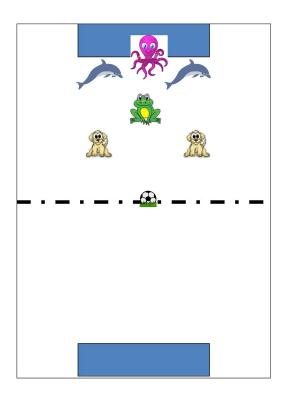
# Ball is deep in your area:

- Puppy Dogs are waiting on shore
- Frog is helping dolphins
- Dolphins are trying to send it to Puppy Dogs




# Your team isn't kicking-off:

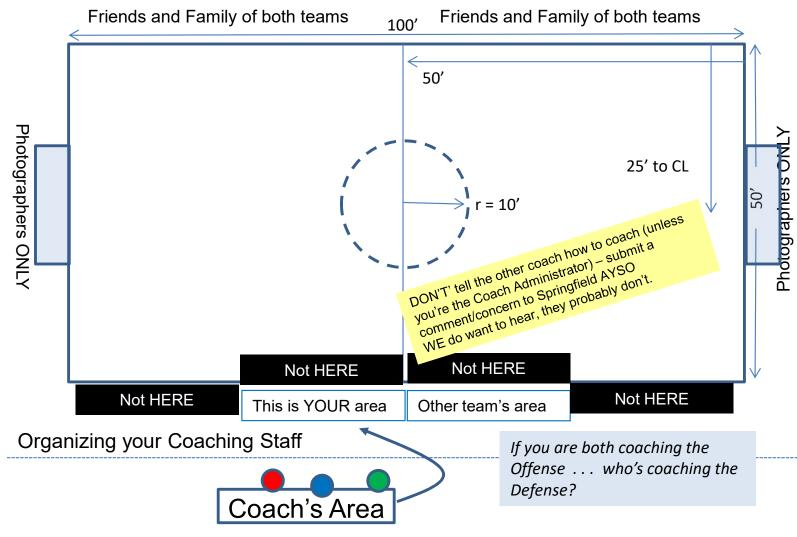
- Puppy Dogs are playing in the puddles
- Frog is swimming
- Dolphins are deep in the sea



#### Your team is about to score:

- Puppy Dogs are trying to score
- Frog is helping Puppy Dogs
- One Dolphin is flipping at the surface and one Dolphin is swimming deep





- Offensive Coach best time to reinforce coaching strategy is when your forwards are 'resting' (i.e. while your team is on defense)
- Bench Coach your role is to keep the benched player's heads in the game. Be aware of the game in case an injury substitution is needed. Try to answer their questions and allow the Offensive and Defensive Coaches to control the game
- Defensive Coach best time to reinforce coaching strategy is when your Defenders are 'resting' (i.e. while your team is on offense).



- Offensive Coach best time to reinforce coaching strategy is when your forwards are 'resting' (i.e. while your team is on defense)
  - **AND** you're the **Bench Coach** when you're team in on defense.
- Defensive Coach best time to reinforce coaching strategy is when your Defenders are 'resting' (i.e. while your team is on offense).
  - AND you're the Bench Coach when you're team in on offense.



If you are the only coach, I would suggest that you look for some one that comes to practices frequently that you might be able to utilize as a Bench Coach